

O-Ringed

Part No.

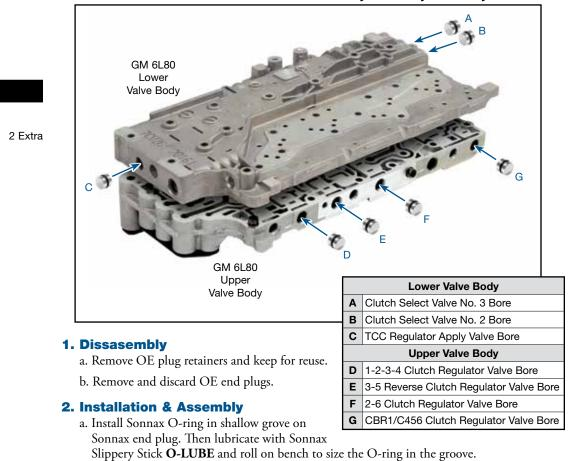
End Plugs (7)O-Rings (9)

End Plug Kit

104740-23K

Instructions

GM 6L45, 6L50, 6L80, 6L90

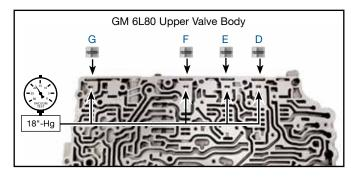


b. Carefully insert Sonnax O-ringed end plug into the bore just far enough to reinstall the OE retainer.

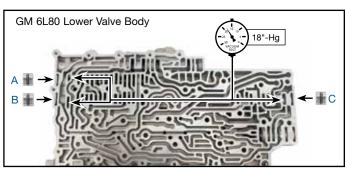
NOTE: A small, flat-bladed screwdriver inserted through the retainer port cavity may be used to help compress the O-ring into the bore.

3. Final Testing

Vacuum tests at the ports indicated hold the recommended minimum of 18 in-Hg.



©2022 Sonnax Transmission Company, Inc. • A Marmon/Berkshire Hathaway Company



104740-23K-IN 04-05-22

800-843-2600 • 802-463-9722 • F: 802-463-4059 • www.sonnax.com