

### Instructions


## GM 200-4R, 4L60

# Reverse Boost Valve Kit

## Part No. K77898A

- Valve
- Sleeve

**NOTE:** Large ratio, factory style sleeve, no O-rings.

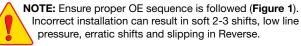


#### 1. Disassembly

Remove and discard the worn boost valve assembly.

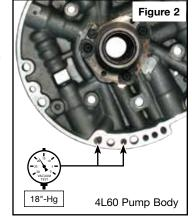
### 2. Installation & Assembly

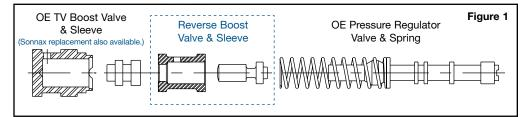
a. Lubricate all Sonnax parts and install Sonnax boost valve and sleeve assembly into bore.



### **3. Final Testing**

Vacuum testing at the port(s) indicated holds the recommended minimum 18 in-Hg (**Figure 2**).





©2020 Sonnax Transmission Company, Inc. • A Marmon/Berkshire Hathaway Company