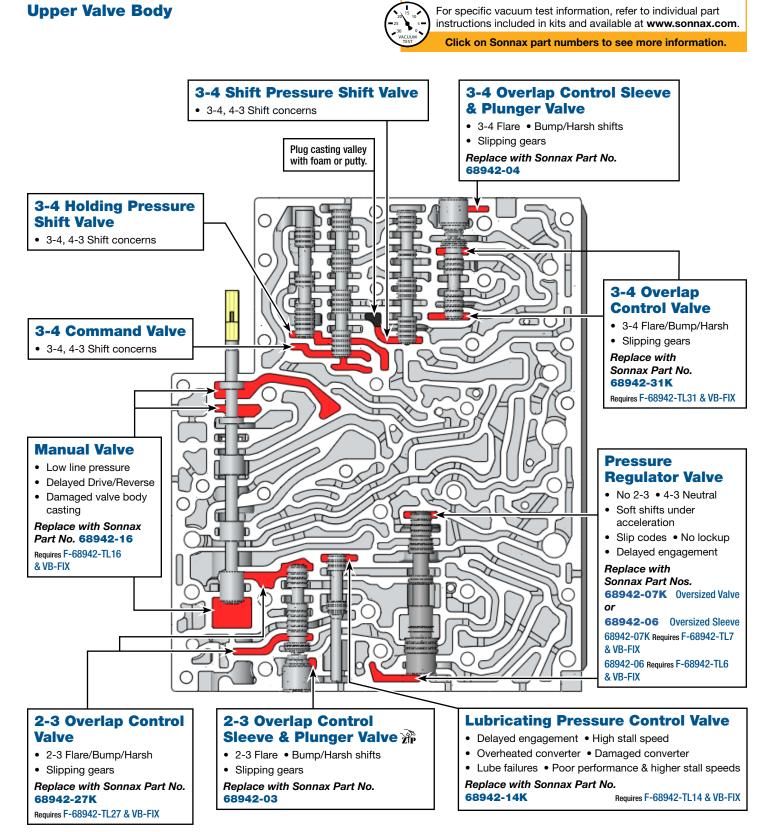
sonnax

Critical Wear Areas & Vacuum Test Locations ZP Drop-In Zip Valve[™] Parts Available

NOTE: OE valves are shown in rest position and should be tested in rest position unless otherwise indicated. Test locations are pointed to with an arrow. Springs are not shown for visual clarity. Low vacuum reading indicates wear and Sonnax parts are noted for replacement.

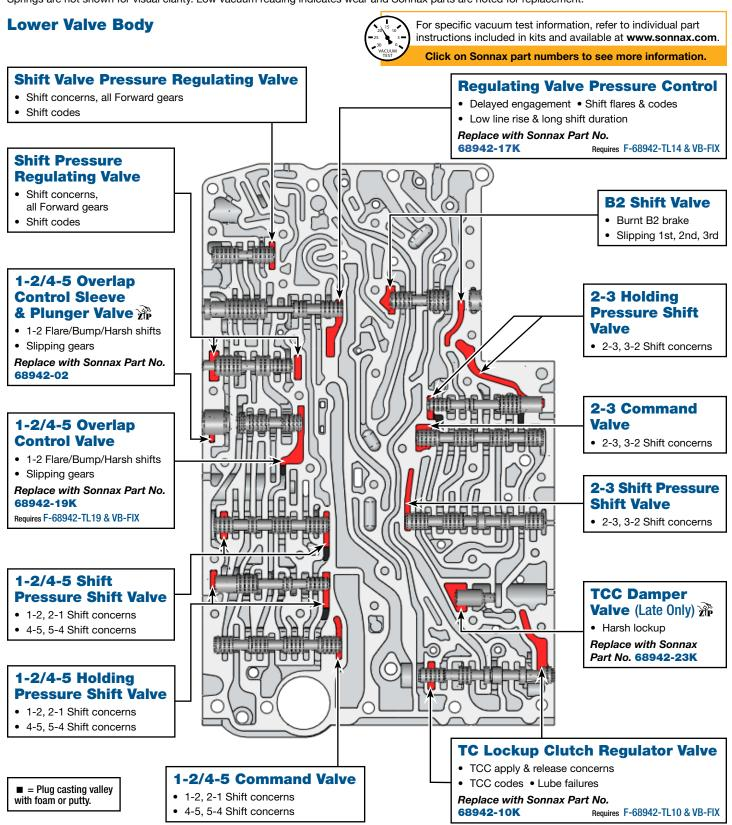


©2020 Sonnax Transmission Company, Inc. • A Marmon/Berkshire Hathaway Company

MERCEDES 722.6/CHRYSLER NAG 1

Critical Wear Areas & Vacuum Test Locations ZP Parts Available

NOTE: OE valves are shown in rest position and should be tested in rest position unless otherwise indicated. Test locations are pointed to with an arrow. Springs are not shown for visual clarity. Low vacuum reading indicates wear and Sonnax parts are noted for replacement.



©2020 Sonnax Transmission Company, Inc. • A Marmon/Berkshire Hathaway Company

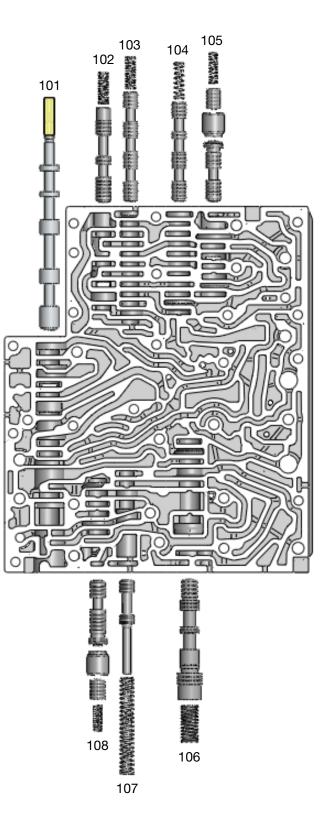
722_6_VacTestGuide 10-16-20



OE Exploded View

Upper Valve Body

Upper Valve Body Descriptions				
I.D. No.	Description			
101	Selector Valve			
102	3-4 Holding Pressure Shift Valve			
103	3-4 Command Valve			
104	3-4 Shift Pressure Shift Valve			
105	3-4 Overlap Control Valve (Inboard) Sleeve & Plunger Valve (Outboard)			
106	Pressure Regulator Valve			
107	Lubricating Pressure Control Valve			
108	2-3 Overlap Control Valve (Inboard) Sleeve & Plunger Valve (Outboard)			



©2020 Sonnax Transmission Company, Inc. • A Marmon/Berkshire Hathaway Company

722_6_VacTestGuide 10-16-20

sonnax

sonnax

OE Exploded View

Lower Valve Body			
	206		Lo
	206	}	I.D
	Early	}	
	Î		
		}	
		}	
201 202 203 204	207		
Eve	207		
		Filter	r 📙
		21	
B			
B		2 (
		🖁 — Е	
		G	
C C	2 8 6	<u>Э</u> н	
		0	
			r Valve
	 Check		
	Check Valve		Descrip <1 Clut
Filter 212 210 209			31 Clut
	208		<2 Clut
			Forque
		EE	32 Clut
213 211			<3 Clut
			32 Clut
			33 Clut
			K3 Shut
			3-4 Shif ^{>} ressur
			Modula
		'	

Lower Valve Body Descriptions				
I.D. No.	I.D. No. Description			
201	1-2/4-5 Command Valve			
202	1-2/4-5 Holding Pressure Shift Valve			
203	1-2/4-5 Shift Pressure Shift Valve			
204	1-2/4-5 Overlap Control Valve (Inboard) Sleeve & Plunger Valve (Outboard)			
205	Shift Pressure Control Valve			
206	Regulating Valve Pressure Control Valve(s) (Early & Late)			
207	Shift Valve Pressure Control Valve			
208	B2 Shift Valve			
209	2-3 Holding Pressure Shift Valve			
210	2-3 Command Valve			
211	2-3 Shift Pressure Shift Valve			
212	TCC Damper Valve (Late only)			
213	TC Lockup Clutch Regulator Valve			

Lower Valve Body Checkball Locations

I.D.	Description	Material
А	K1 Clutch Exhaust	Steel
В	B1 Clutch Exhaust	Steel
С	K2 Clutch Exhaust	Steel
D	Torque Converter Clutch	Steel
Е	B2 Clutch Exhaust	Steel
F	K3 Clutch Exhaust	Steel
G	B2 Clutch Counter Exhaust	Steel
Н	B3 Clutch Exhaust	Steel
Ι	K3 Shuttle Ball	Plastic
J	3-4 Shift Group Shuttle Ball	Plastic
K	Pressure Reducing Shuttle Ball	Plastic
L	Modulator Pressure Shuttle Ball	Plastic

©2020 Sonnax Transmission Company, Inc. • A Marmon/Berkshire Hathaway Company

722_6_VacTestGuide 10-16-20