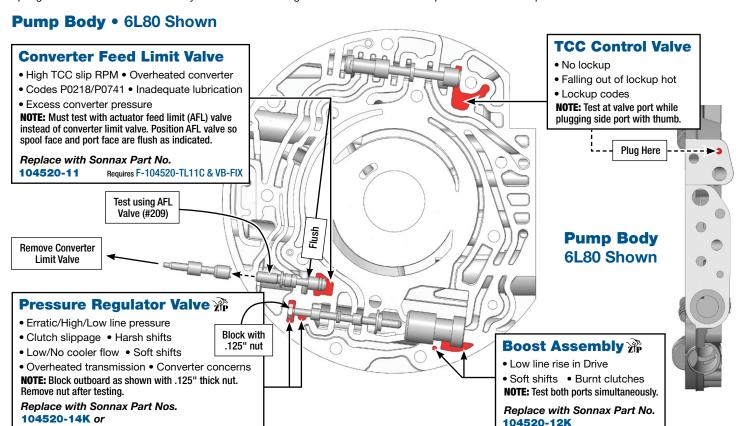
104520-07K Requires F-104520-TL7C, VB-FIX & VB-06

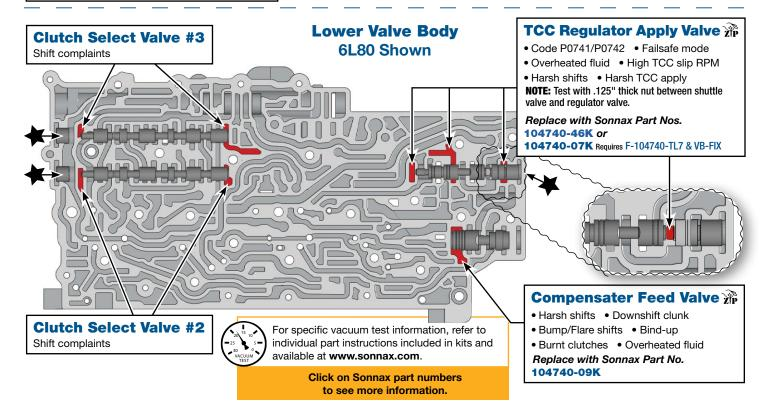
# SONNAX 6L45-6L90-ZIP Zip Kit® Available

### **Critical Wear Areas & Vacuum Test Locations Zip**

Drop-In Zip Valve<sup>™</sup> Parts Available

**NOTE:** OE valves are shown in rest position and should be tested in rest position unless otherwise indicated. Test locations are pointed to with an arrow. Springs are not shown for visual clarity. Low vacuum reading indicates wear and Sonnax parts are noted for replacement.





## sonnax Zip Kit® Available

### **Critical Wear Areas & Vacuum Test Locations Zip**

Drop-In Zip Valve™ **Parts Available** 

NOTE: OE valves are shown in rest position and should be tested in rest position unless otherwise indicated. Test locations are pointed to with an arrow. Springs are not shown for visual clarity. Low vacuum reading indicates wear and Sonnax parts are noted for replacement.



\*NOTE: Use Vacuum Test Plate 104740-VTP for this location.



For specific vacuum test information, refer to individual part instructions included in kits and available at www.sonnax.com.

Click on Sonnax part numbers to see more information.

#### 1-2-3-4 Clutch Boost Valve

- Shift quality is not load sensitive Burnt clutches
- Clutch pressure solenoid codes Delayed engagement
- Harsh/Slide shifts Slip codes Slips & flares

Replace with Sonnax Part No.

 $\bigcirc$ 

Close hole on other side

or use rubber mat.

104740-01 Requires F-104740-TL & VB-FIX

#### 1-2-3-4 Clutch Regulator & Shuttle Valve

- Burnt clutches
- Shift concerns in 1st, 2nd, 3rd & 4th Gear

Test with VTP\* only.

#### End Plugs 2

• Burnt clutches • Shift concerns **NOTE:** Test end plugs at port between valve and end plug.

Replace with Sonnax Part No. 104740-23K

**NOTE:** Several Locations =

#### 3-5 Reverse Clutch **Regulator Valve**

- Burnt 3-5 Reverse clutch
- Delayed/No Reverse
- 3rd & 5th Shift concerns

#### 2-6 Clutch Regulator & Gain Valves

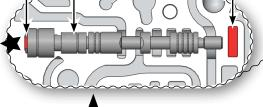
- Burnt 2-6 clutch
- Shift concerns in 2nd & 6th Gear

#### **3-5 Clutch Boost Valve**

- Shift quality is not load sensitive
- Clutch pressure solenoid codes
- Burnt clutches Slip codes
- Delayed engagement
- Harsh/Slide shifts Slips & flares

Replace with Sonnax Part No. 104740-01

Requires F-104740-TL & VB-FIX



#### Insets shown with end plugs removed for clarity only. Test with end plugs installed.

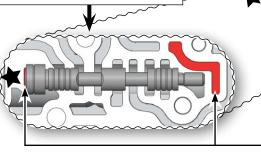
#### Close hole on other side or use rubber mat.

#### 4-5-6 Clutch Boost **Valve**

- · Shift quality is not load sensitive
- Clutch pressure solenoid codes
- Burnt clutches Slip codes
- Delayed engagement
- Harsh/Slide shifts Slips & flares

Replace with Sonnax Part No. 104740-01

Requires F-104740-TL & VB-FIX



#### **CBR 1/4-5-6 Clutch Regulator Valve**

- Burnt 4-5-6 clutch
- Shift concerns in 4th, 5th & 6th Gear

#### Actuator Feed Limit Valve 🎢

- Solenoid performance codes
- Clutch failure Wrong gear starts
- Harsh/Soft shifts

Replace with Sonnax Part Nos. 104740-47K or

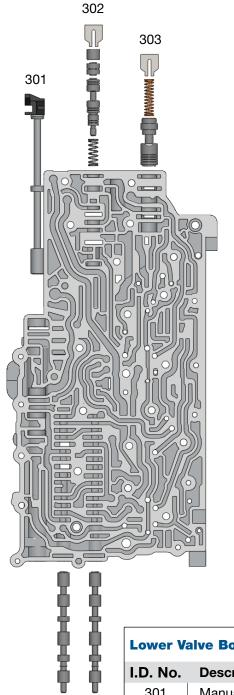
104740-12 Requires F-104740-TL12 & VB-FIX



## **OE Exploded View**

**NOTE:** Depending upon vehicle application, the OE springs shown may not be present.

# Pump & Lower Valve Body • 6L80 Shown 104 102 103 **Pump Body Descriptions** I.D. No. **Description** Pressure Regulator Valve & 101 **Boost Assembly** 102 Converter Feed Limit Valve 103 Pressure Relief Ball & Spring 104 TCC Control Valve



304

305

Lower Valve Body Descriptions						
I.D. No.	Description					
301	Manual Valve					
302	TCC Regulator Apply Valve					
303	Compensator Feed Valve					
304	Clutch Select Valve #3					
305	Clutch Select Valve #2					

101

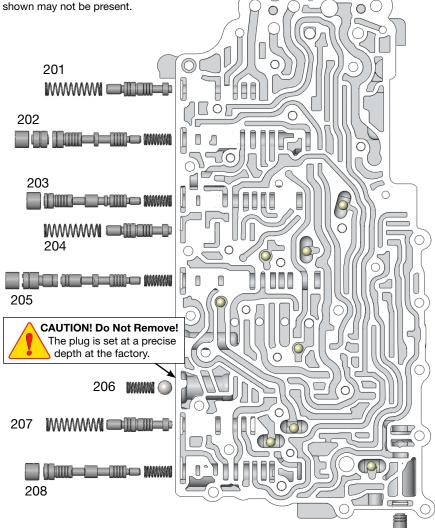


## **OE Exploded View**

NOTE: Depending upon vehicle application, the OE springs shown may not be present.

#### **Upper Valve Body • 6L80 Shown**

Upper Valve Body Descriptions							
I.D. No.	Description						
201	1-2-3-4 Clutch Boost Valve						
202	1-2-3-4 Clutch Regulator & Shuttle Valve						
203	3-5 Reverse Clutch Regulator Valve						
204	3-5 Reverse Clutch Boost Valve						
205	2-6 Clutch Regulator & Gain Valves						
206	Exhaust Backfill Pressure Relief Valve						
207	4-5-6 Clutch Boost Valve						
208	CBR1/4-5-6 Clutch Regulator Valve						
209	Actuator Feed Limit Valve						



#### GM 6L45-6L90 Clutch & Solenoid Application Chart

Gear Range	Shift Sol 1	Shift Sol 2	1-2-3-4 CL PC Sol 5 N.L.	2-6 CL PC Sol 4 N.L.	3-5 Rev. CL PC Sol 2 N.H.	Low Rev. 4-5-6 CL PC Sol 3 N.H.	1-2-3-4 Clutch	3-5 Rev. Clutch	4-5-6 Clutch	2-6 Clutch	Low & Rev. Clutch	Low Clutch Sprag
Park	ON	ON	0FF	0FF	0FF	ON					Applied*	
Reverse	ON	0FF	0FF	0FF	ON	ON		Applied			Applied	
Neutral	ON	ON	0FF	0FF	0FF	ON					Applied*	
D-1st Braking	ON	ON	ON	0FF	0FF	ON	Applied				Applied	Holding
D-1st	0FF	ON	ON	0FF	0FF	0FF	Applied					Holding
D-2nd	0FF	ON	ON	ON	0FF	0FF	Applied			Applied		
D-3rd	0FF	ON	ON	0FF	ON	0FF	Applied	Applied				
D-4th	0FF	ON	ON	0FF	0FF	ON	Applied		Applied			
D-5th	0FF	ON	0FF	0FF	ON	ON		Applied	Applied			
D-6th	0FF	ON	0FF	ON	0FF	ON			Applied	Applied		

#### Notes:

For shift solenoids 1 and 2, "ON" = Solenoid Energized (Pressurized), "OFF" = Solenoid De-energized (No Pressure).

For pressure control (PC) solenoids, "ON" = Pressurized, "OFF" = No Pressure.

©2022 Sonnax Transmission Company, Inc. • A Marmon/Berkshire Hathaway Company

209

<sup>\* =</sup> Applied with No Load.