### 

Zip Kit<sup>®</sup> Available

## Critical Wear Areas & Vacuum Test Locations ZP Parts Available

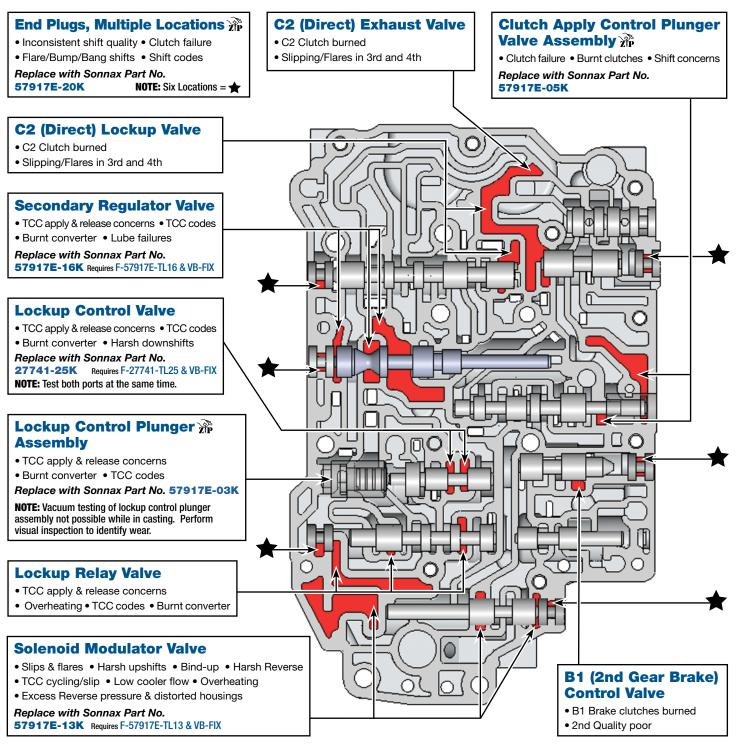
**NOTE:** OE valves are shown in rest position and should be tested in rest position unless otherwise indicated. Test locations are pointed to with an arrow. Springs are not shown for visual clarity. Low vacuum reading indicates wear and Sonnax parts are noted for replacement.

#### **Upper Valve Body – Bottom Side** U241E Shown



For specific vacuum test information, refer to individual part instructions included in kits and available at **www.sonnax.com**.

Click on Sonnax part numbers to see more information.



\*Part numbers with an asterisk (\*) are included in this Zip Kit. Other part numbers are available separately.

©2023 Sonnax Transmission Company, Inc. • A Marmon / Berkshire Hathaway Company

800-843-2600 • 802-463-9722 • F: 802-463-4059 • www.sonnax.com



## Critical Wear Areas & Vacuum Test Locations ZP Drop-In Zip Valve

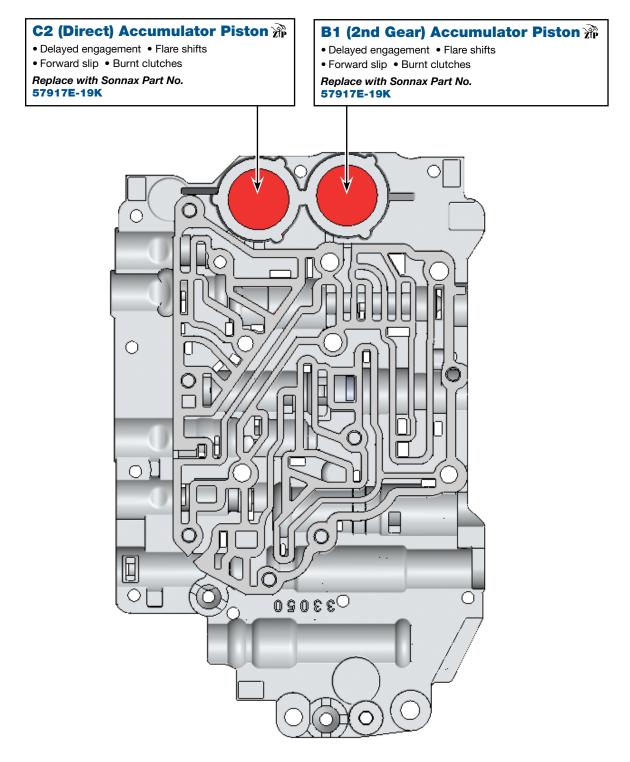
**NOTE:** OE valves are shown in rest position and should be tested in rest position unless otherwise indicated. Test locations are pointed to with an arrow. Springs are not shown for visual clarity. Low vacuum reading indicates wear and Sonnax parts are noted for replacement.

#### **Upper Valve Body – Top Side** U241E Shown



For specific vacuum test information, refer to individual part instructions included in kits and available at **www.sonnax.com**.

Click on Sonnax part numbers to see more information.



©2023 Sonnax Transmission Company, Inc. • A Marmon / Berkshire Hathaway Company

U140E-U241E-VacTestGuide 01-12-23

# SONNAX

Zip Kit<sup>®</sup> Available

#### Critical Wear Areas & Vacuum Test Locations ZP Drop-In Zip Valve<sup>™</sup> Parts Available

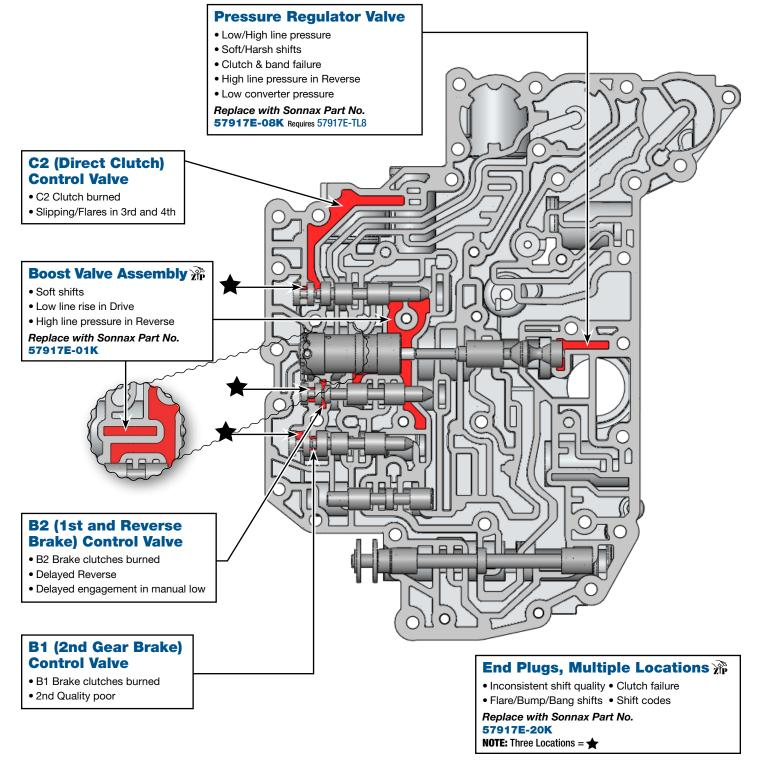
**NOTE:** OE valves are shown in rest position and should be tested in rest position unless otherwise indicated. Test locations are pointed to with an arrow. Springs are not shown for visual clarity. Low vacuum reading indicates wear and Sonnax parts are noted for replacement.

#### Lower Valve Body – Bottom Side U241E Shown



For specific vacuum test information, refer to individual part instructions included in kits and available at **www.sonnax.com**.

Click on Sonnax part numbers to see more information.



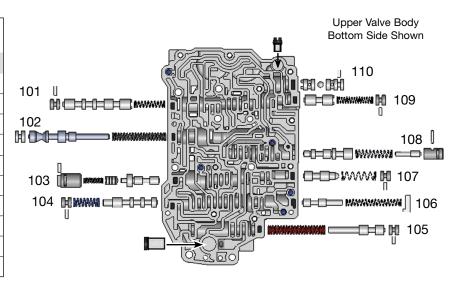
©2023 Sonnax Transmission Company, Inc. • A Marmon/Berkshire Hathaway Company

## sonnax

## **OE Exploded View**

#### Upper & Lower Valve Body • U241E Shown

Upper Valve Body Descriptions				
I.D. No.	Description			
101	C2 Lockup Valve			
102	Secondary Regulator Valve			
103	Lockup Control Valve			
104	Lockup Relay Valve			
105	Solenoid Modulator Valve			
106	B3 Orifice Control Valve			
107	B1 Lockup Valve			
108	Clutch Apply Control Valve			
109	C2 Exhaust Valve			
110	Three-Way Check Valve			



Upper Valve Body Descriptions				
I.D. No.	Description			
111	C2 Accumulator Piston			
112	B1 Accumulator Piston			


	ר 🛄 🛤		
111			112
		6 C C C C C C C C C C C C C C C C C C C	
			Upper Valve Body Top Side Shown
	0	• ·	

©2023 Sonnax Transmission Company, Inc. • A Marmon / Berkshire Hathaway Company

## sonnax

## **OE Exploded View**

#### Upper & Lower Valve Body • U241E Shown Here



©2023 Sonnax Transmission Company, Inc. • A Marmon/Berkshire Hathaway Company